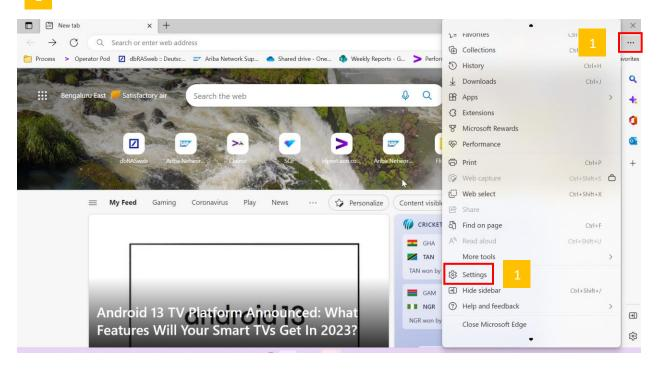


DEUTSCHE BANK GROUP- CHANGE IN LANGUAGE PREFERENCES

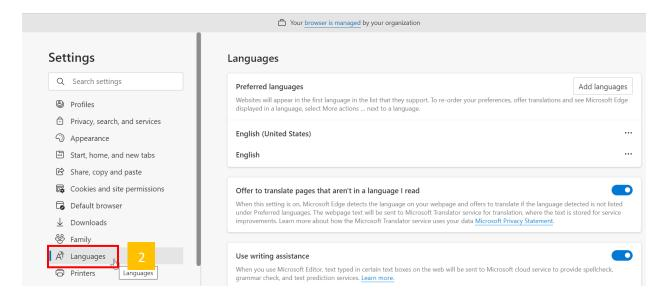
The language you see on your SAP Business Network account is based on the language settings in your Internet browser. Please follow the below instructions to make changes on your browser to set your preferred language

Using Microsoft Edge:

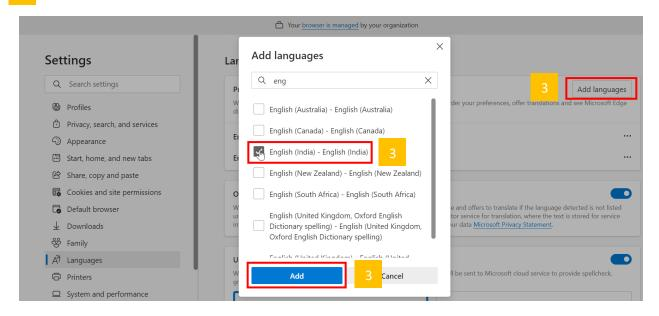
Click '...' top right corner of your screen > Settings



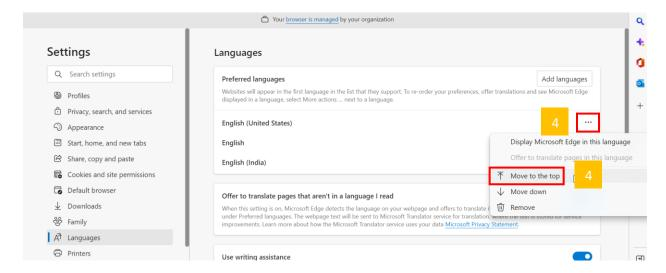
In the **Settings** window, click **Languages** to add the desired language.



3 Select Add Languages > Select your desired language> Click Add



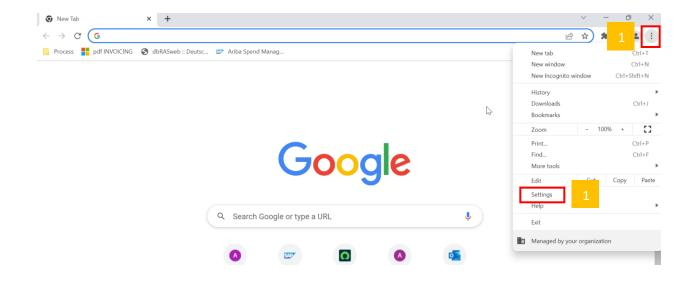
This language will need to be placed at the top of the list using the **Move to the top** button.



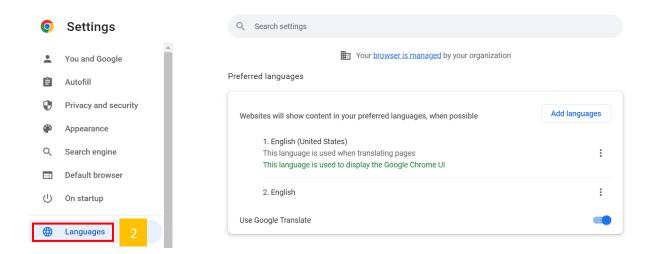
Next, close your browser and reopen it for the changes to take effect. If the language you select is not supported by SAP Business Network, it defaults to English.

Using Google Chrome:

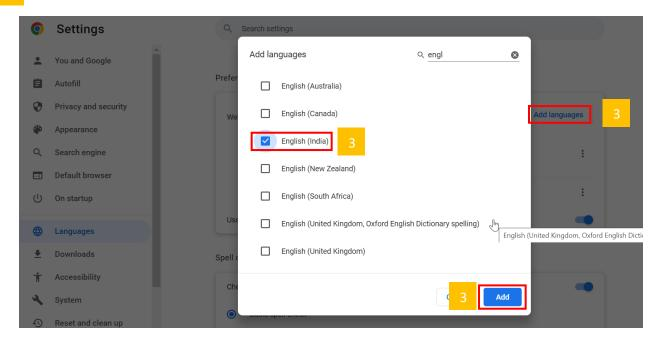
1 Click the options menu in the upper right corner and choose **Settings**.



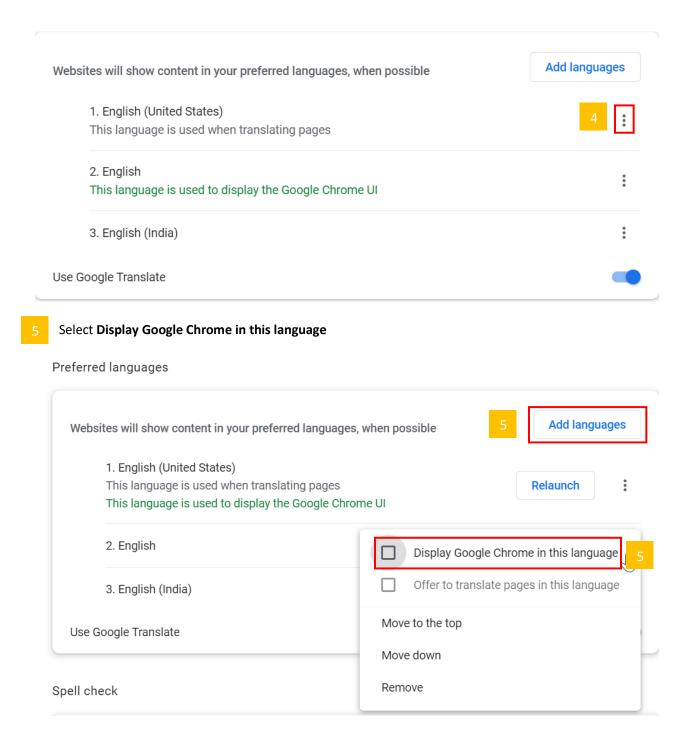
In the **Settings** window, click **Languages** to add the desired language.



Select Add Languages > Select your desired language> Click Add



4 Click '...'



Next, close your browser and reopen it for the changes to take effect. If the language you select is not supported by SAP Business Network, it defaults to English.

SAP Business Network support the following languages:

English (en), French (fr), Italian (it), German (de), Spanish (es), Japanese (jp), Simplified Chinese (zh-cn), Traditional Chinese (zh-tw), Brazilian Portuguese (pt-br), Korean (ko), Russian (ru), Polish (pl), Hungarian (hu), Turkish (tr), Dutch (nl), Swedish (sv), Greek (el), Romanian (ro), Norwegian (no), Danish (da), Finnish (fi).