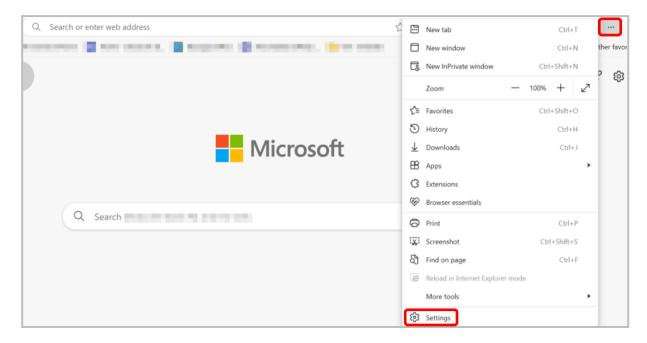


<u>Title:</u> - Deutsche Bank Group - Change in Language preferences

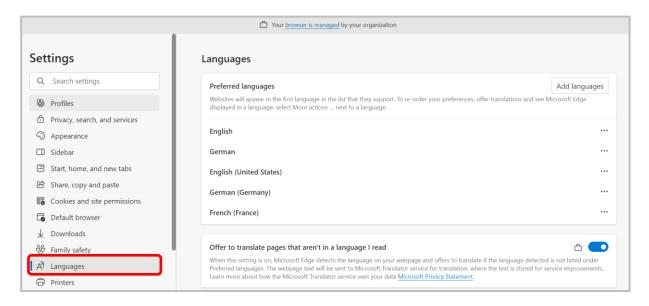
The language you see on your SAP Business Network account is based on the language settings in your Internet browser. Please follow the below instructions to make changes on your browser to set your preferred language.

Using Microsoft Edge

Click '...' top right corner of your screen > Settings.

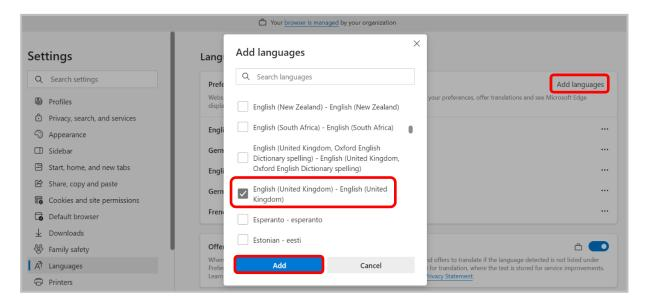


- In the **Settings** window, click **Languages** to add the desired language.

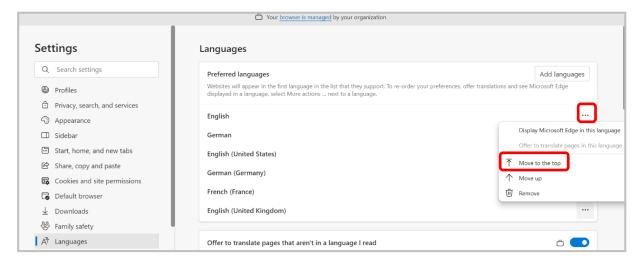




Select Add Languages > Select your desired language> Click Add



- This language will need to be placed at the top of the list using the **Move to the top** button.

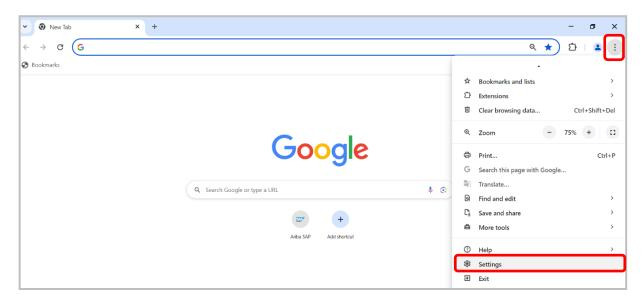


- Next, close your browser and reopen it for the changes to take effect. If the language you select is not supported by SAP Business Network, it defaults to English.

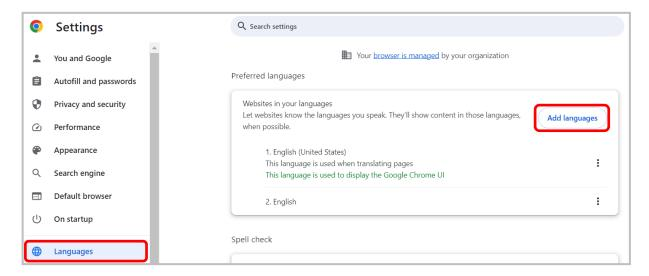


Using Google Chrome:

- Click the options menu in the upper right corner and choose **Settings**.

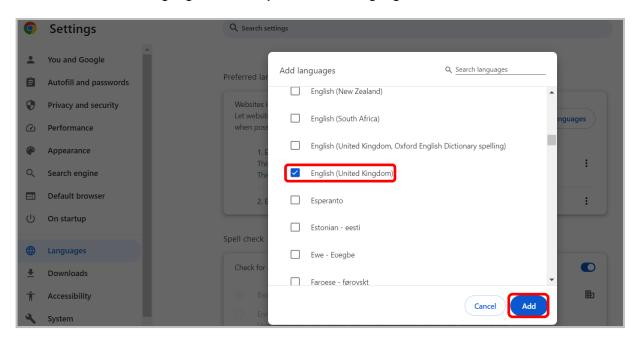


- In the **Settings** window, click **Languages** to add the desired language and **Add languages**.

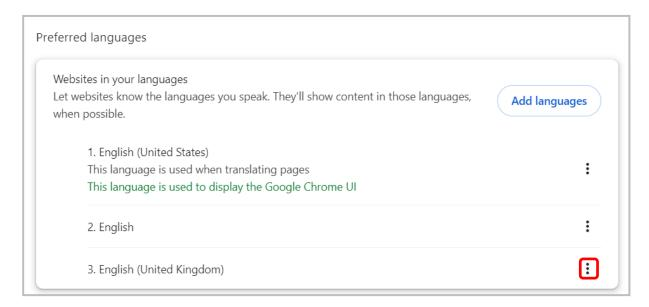




- Select Add Languages > Select your desired language> Click Add

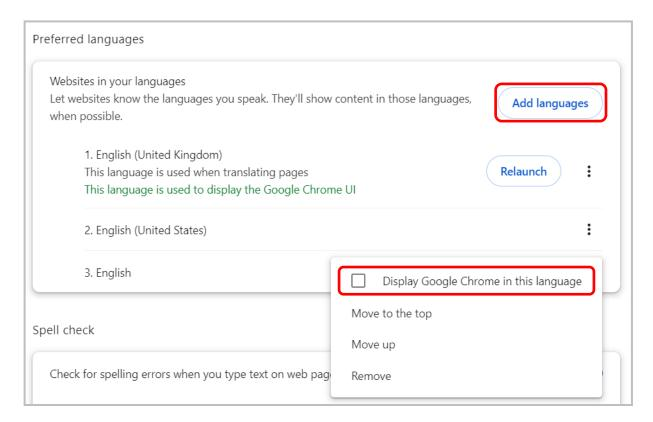


- Click '...'





Select Display Google Chrome in this language.



- Next, close your browser and reopen it for the changes to take effect. If the language you select is not supported by SAP Business Network, it defaults to English.

SAP Business Network support the following languages:

English (en), French (fr), Italian (it), German (de), Spanish (es), Japanese (jp), Simplified Chinese (zh-cn), Traditional Chinese (zh-tw), Brazilian Portuguese (pt-br), Korean (ko), Russian (ru), Polish (pl), Hungarian (hu), Turkish (tr), Dutch (nl), Swedish (sv), Greek (el), Romanian (ro), Norwegian (no), Danish (da), Finnish (fi).

Additional Information

Any changes made to your browser language does not affect the language you specify for email notifications.

